

# hello.

I've journeyed with our students through many economic cycles in recruiting and hiring. In recent years, the global economy has been so unpredictable that it's made for an unusual and sometimes bumpy ride.

I'm pleased that despite challenges, our recent MBA graduates continue to succeed not only in terms of record compensation, but also in finding meaningful work aligned with their goals and personal values.

# I'd like to share a few key insights from our 2022-2023 Daytime MBA Employment Report.

#### **Record-Setting Salaries**

- Base salaries hit a record-high median of \$175,000, a 9% increase over last year. While compensation is only one element of finding a right-fit role, continued salary gains signal how much the market values our graduates.
- Within three months of graduation, 93% of our graduates received job offers and 92% accepted them. While slightly lower than last year, this is an excellent result given that many companies took a more conservative approach to recruiting and hiring, and economic headwinds delayed some start dates. Students continued to receive and accept offers made soon after the three-month reporting window and our careers team continues to support graduates who are actively looking for niche roles, or are re-starting their search after extended post-graduation travel, a relocation, or other reasons.

We strongly believe that the timing of an offer is not a measure of its quality. We encourage students to be proactive in pursuing an offer that is right for them, rather than accepting something that doesn't feel like a strong fit.

#### **Growth in Consulting and Financial Services**

- Consulting hires set the pace this year, accounting for 43% of jobs accepted—a 7% increase from last year. Boston Consulting Group remains our top employer in consulting, with McKinsey a close second (nearly doubling the number of graduates it hired last year). Bain & Company and Deloitte round out the top four.
- More students also went into financial services—up 5% from last year. Top hiring firms include Bank of America, JPMorgan Chase, Wells Fargo, and Goldman Sachs.
- Not surprisingly, given the turmoil in the tech industry, the number of students accepting offers at tech companies decreased by 6%—Amazon, Google, Adobe, and Dell were top employers in this category.

The strength of their MBA experience at Fuqua allowed many students to refocus their interests and move into rapidly advancing technologies and innovation at companies outside the traditional tech sector.

#### **Beyond the Data**

Some important ambitions are not accounted for in the employment report data. We see some graduates opting out of traditional employment in favor of starting a new business; other graduates with delayed start dates are using their time and skills to support startups, nonprofits, and social enterprises.

I am proud of the Class of 2023 for pursuing roles that fulfill their personal and professional goals despite a tough job market that often leads to longer, more challenging job searches. In this time of economic uncertainty, the outcomes demonstrate both their talent and their unwavering commitment and resilience.


Best, Sheryle

Sheryle Dirks
Associate Dean
for Career Management





FUQUA EMPLOYMENT REPORT 2023 EXECUTIVE SUMMARY 3



FUQUA EMPLOYMENT REPORT 2023 EXECUTIVE SUMMARY 4

# all students deserve meaningful work

# It's not just about your first job—it's about your career

At Fuqua's Career Management Center (CMC), we equip and empower students to secure job offers with employers where they can achieve amazing things. We advocate a career search process that begins in business school but extends throughout our students' careers as they evolve as leaders, as industries change, and as their preferences and priorities shift. That's why we teach the skills and tools needed for a successful job search now and for the rest of their careers.

#### THE DUKE CMC ADVANTAGE

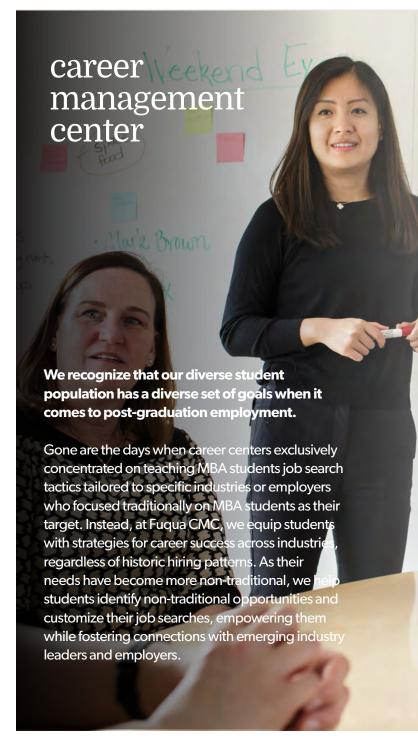
"The CMC allowed me to meet and gain insights from distinguished leaders in the field, as well as a core team of individuals to help me navigate the recruiting process."

- Class of 2021 graduate

#### THE DUKE MBA ADVANTAGE

"We prioritize hiring at Fuqua because we get students who are ready to be future leaders of our company and are eager to make a quick and meaningful impact on the business."

- Melissa Blette Brand Manager, Partnerships & Occasions Marketing The Hershey Company



FUQUA EMPLOYMENT REPORT 2023 EXECUTIVE SUMMARY 5

# hiring

There are 32 employers hiring more than three Duke MBA graduates for full-time positions in 2023.



































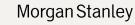






























# pursuing full-time jobs

#### **DAYTIME MBA 2023 GRADUATES**

This information is based on job outcomes occurring within 3 months of graduation. Reported offers and acceptances without a work authorization are included in the total but not the breakdowns. Reported acceptances without a date are counted as having not reported by 3 months post-graduation.

**Total MBAs seeking employment** 

389

Company-sponsored, already employed


16

Starting a business

O

Postponing search or not seeking

28



#### THE DUKE NETWORK ADVANTAGE

"Before coming to Fugua, I considered myself a good leader. I can now say that I'm a more open and collaborative leader. The MBA program has pushed and helped me to understand my leadership style better with tangible tools such as assessments and team-based experiences. assignments, and clubs."

- Class of 2020 graduate

#### THE DUKE MBA ADVANTAGE

"Fuqua students continue to outshine competitors when it comes to the ability to deal with ambiguity, communicate clearly, and network efficiently within our organization. We continue to recruit heavily at Fuqua as these attributes are an integral part of Team Fuqua core values."

- Tyler Skinner Senior Advisor, Product Management Dell

#### timing of first job offers

by three months post-graduation

by graduation

TOTAL JOB OFFERS

87%

TOTAL JOB OFFERS

\*PERMANENT WORK AUTHORIZATION

PERMANENT WORK AUTHORIZATION

89%

NON-PERMANENT WORK AUTHORIZATION

(N=389 GRADUATES IN JOB MARKET)

83%

NON-PERMANENT WORK AUTHORIZATION

90%

# timing of job acceptance

by graduation

TOTAL JOB ACCEPTANCES

85%

PERMANENT WORK AUTHORIZATION

86%

by three months post-graduation

92%

TOTAL JOB ACCEPTANCES

PERMANENT WORK AUTHORIZATION

93%

NON-PERMANENT WORK AUTHORIZATION

(N=389 JOB-SEEKING GRADUATES)

81%

NON-PERMANENT WORK AUTHORIZATION

89%

### top 5 sources of full-time jobs

SCHOOL-FACILITATED ACTIVITY

49%

conversion of internship

(internship obtained through school sources)

SCHOOL-FACILITATED ACTIVITY

10%

scheduled interviews

(on or off campus for full-time employment)

SCHOOL-FACILITATED ACTIVITY

3%

other school-facilitated source

full-time jobs accepted and sourced through aschoolfacilitated activity

full-time jobs accepted and sourced through a graduatefacilitated activity (N=356 GRADUATES)

SCHOOL-FACILITATED ACTIVITY

7%

career center activities

(job fairs/conferences, employer events, information meetings, school-promoted job boards)

SCHOOL-FACILITATED ACTIVITY

9%

job postings

(school career systems, resume books, resume referrals by career center)




Activity sources that led to job acceptance

<sup>&</sup>quot;Permanent Work Authorization" is defined as the student being a citizen or permanent resident of the country where they are attending school.

# industries employing our mbas

#### WHERE ARE THEY WORKING?

Duke MBA graduates accepted new positions in 13 different industries, reflecting the breadth of interest in our students among a wide range of employers.



FUQUA EMPLOYMENT REPORT 2023 INDUSTRY EMPLOYMENT 9

energy

government

# employment by industry hospitality agribusiness 00 financial services media/entertainment (RADIO/TV/CABLE/FILM) 鰛 technology manufacturing consulting retail consumer nonprofit packaged goods health care real estate (COMMERCIAL)

transportation/

logistics

# top 5 industries

(N=356 GRADUATES REPORTING)5

consulting

43%

financial services

21%

technology

**17**%

health care

6%

consumer packaged goods

6%

The breadth of career interests among our students and across employers is complemented by depth in five key industries employing roughly 93% of students reporting their new positions.

FUQUA EMPLOYMENT REPORT 2023 INDUSTRY EMPLOYMENT 10

### consulting

(N=153 GRADUATES REPORTING)

The vast majority of students entering consulting have accepted positions at firms with a broad range of industry engagements. A small percentage have more specialized positions in technology and health care.

strategic/management/other

86%

general

12%

technology

1%

health care 1%

# technology

(N=59)

Nearly one-third of Duke MBAs entering the technology industry in 2023 accepted positions in software. Equipment/hardware/networking positions were pursued by significantly fewer MBAs.

software

31%

general/telecom-general

29%

internet services/ecommerce

22%

other

11%

equipment/hardware/networking **8**%

### financial services

(N=74)

Just over 50% of 2023 Duke MBA graduates pursued careers in investment banking/brokerage. Unlike 2022, 8% of graduates pursued positions in private equity/venture capital and venture capital in equal proportions.

investment banking/brokerage

53%

other

16%

private equity

**7**%

investment management  $\mathbf{5}^{\%}$ 

general

5%

private equity/venture capital 4%

venture capital

4%

asset management/buyside 3%

commercial banking 1%

#### health care

(N=20)

Eighty percent of Duke MBAs pursuing careers in the health care industry accepted positions in biotechnology/pharma, providers/payers, general pharmaceutical, and "other" health care in equal proportions. Pharmaceutical manufacturers and medical devices were less pursued.

biotechnology/pharma

20%

pharmaceuticals - general

20%

providers/payers

20%

other 20%

general

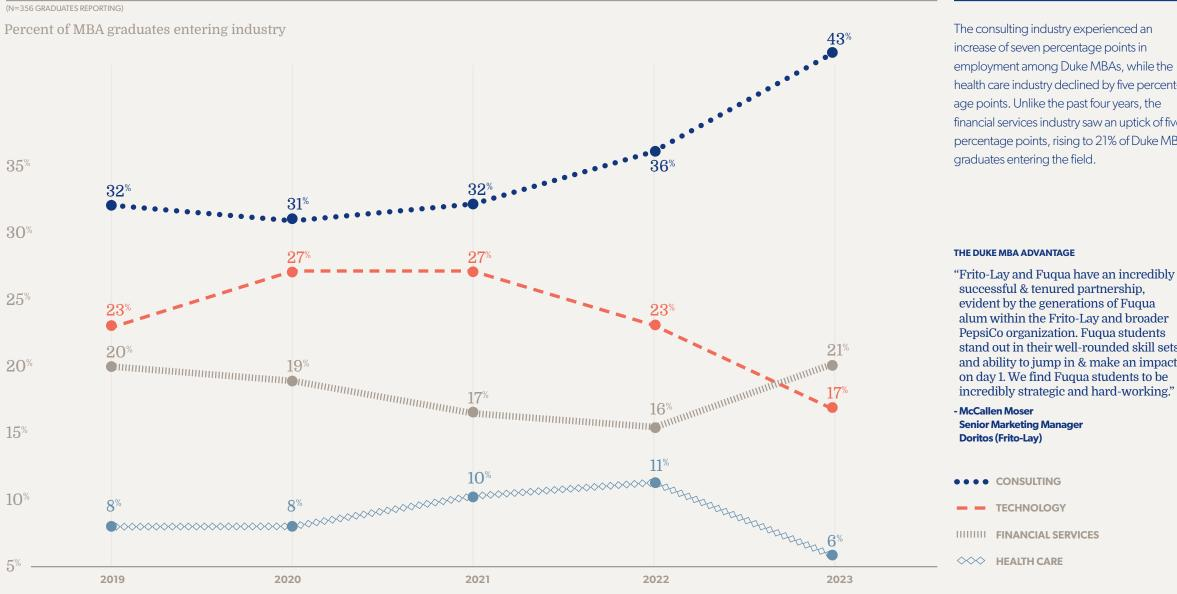
10%

medical devices 5%

pharmaceuticals - manufacturers  $\mathbf{5}^{\%}$ 

**FUQUA EMPLOYMENT REPORT 2023 INDUSTRY EMPLOYMENT 11** 

# key industry employment trends



# observations

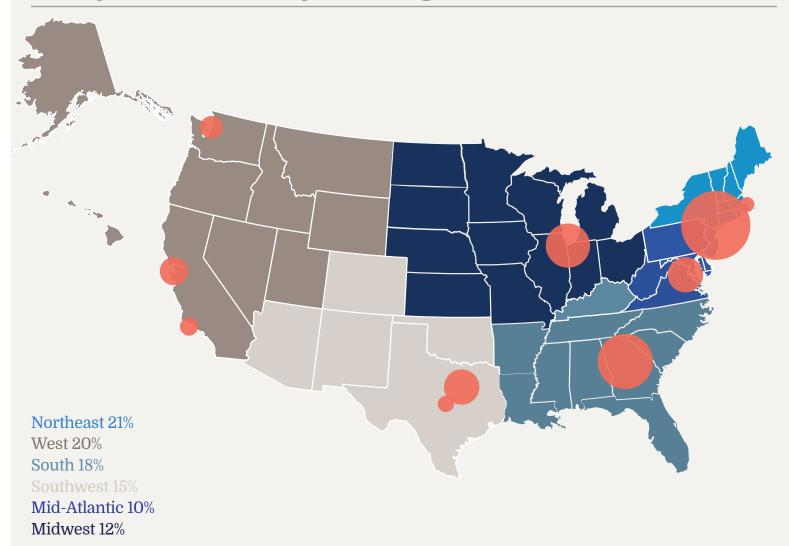
health care industry declined by five percentfinancial services industry saw an uptick of five percentage points, rising to 21% of Duke MBA

stand out in their well-rounded skill sets and ability to jump in & make an impact

FUQUA EMPLOYMENT REPORT 2023 MAJOR EMPLOYMENT LOCATIONS 12



# 2023 job locations: major U.S. regions and cities




Two-thirds of the domestic positions accepted by our MBA graduates were located in one of the 10 cities mapped above. Nearly 2% of Duke MBA full-time positions were outside the U.S., with positions in Brazil, China, Malaysia, Spain, Mexico, and Colombia.

# employment by function

#### WHAT ARE THEY DOING?

Our MBA graduates accepted positions in over 8 different functions across industries. Job scope, however, varies widely based on the industry in which they work.



FUQUA EMPLOYMENT REPORT 2023 AREAS OF DEPTH 14

# employment by function



### top 5 functions

(N=351 GRADUATES)

consulting

47%

finance/accounting

21%

general management

16%

marketing/sales

13%

operations/logistics

2%

Consulting continues to be the role accepted by the largest number of Duke MBAs in 2023. One-fifth of all graduates are working in finance/accounting positions, with slightly smaller percentages of graduates working in general management, marketing/sales, and operations/logistics.

### consulting

(N=164 GRADUATES REPORTING)

Management and general consulting account for almost all of the consulting roles our 2023 graduates accepted, consistent with previous years. Management consulting roles account for the majority of the non-general roles.

general

management

19%

other

internal

IT/systems

3%

data science/business analytics

economic/policy

1%

operations/process

#### finance

(N=72)

Investment banking accounts for just over half of the roles accepted by 2023 Duke MBAs, followed by corporate finance as a strong choice for a second group of graduates. Roles as a private equity analyst/ venture capitalist account for one-tenth of finance functions.

investment banking

51%

corporate

15%

private equity analyst/venture capitalist

private wealth management

private equity

general

other

4%

## general management

(N=55)

Unlike previous years, more than one-quarter of 2023 Duke MBA graduates accepted positions in a leadership development program while just under one-fifth are working in product management. Internal consulting/corporate strategy, project management, business development, general/other, and data science/analytics account for more than 50% of the remaining roles.

leadership development program

product management

18%

internal consulting/corporate strategy

15%

project management

business development

general

other

4%

data science/business analytics 2%

# marketing/sales

(N=45)

Graduates continue to accept the majority of roles in the brand management function, despite a lower percentage than in 2022. Product management followed at just under one-fifth of roles accepted by 2023 Duke MBAs.

brand management

product management

18%

product development/innovation

11%

general

9%

sales

**7**%

research/consumer insights

4%

advertising/public relations

4%

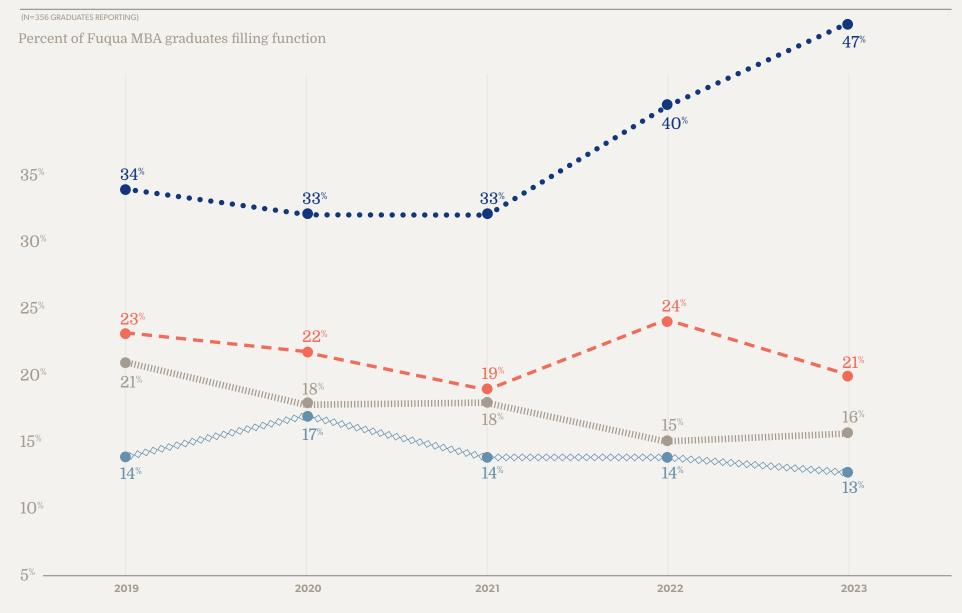
business analytics/business intelligence

other

2%

FUQUA EMPLOYMENT REPORT 2023 FUNCTIONAL EMPLOYMENT 16

# employment trends for top functions



#### observations

Consulting roles accepted by Duke MBA graduates in 2023 increased by seven percentage points from the prior year, to a six-plus year high of 47%. Finance roles declined three percentage points while general management experienced a slight increase of one percentage point. Marketing/sales saw a small decline of one percentage point.

#### THE DUKE MBA ADVANTAGE

"Everyone in the MBA program is unique and, therefore, has something valuable to add to the community. I knew I could learn a great deal from the program, but it was also a place where I was going to build both personal and professional relationships that would last far beyond the two years in Durham."

-Class of 2021 graduate

CONSULTINGFINANCE

IIIIIIII GENERAL MANAGEMENT

**◇◇◇** MARKETING/SALES

# compensation

#### WHAT ARE THEY EARNING?

The following tables show full-time compensation information for Class of 2023 graduates. This data is based on acceptances by 3 months post-graduation, in U.S. dollar equivalents, and self-reported by students. To protect privacy, salaries are not reported when there are less than four usable data points, the number is less than 1% of the reporting population, or when all salaries in the category are equal.



### median annual salary + bonus

#### **TOTAL**



annual salary

signing bonus

A wide range of organization types is represented among those hiring:

- 69 public
- 25 private
- 20 LLC
- 11 subsidiaries
- 9 incorporated
- 2 partnerships
- 2 public limited companies
- 1 public benefit
- 1 government

#### PERMANENT WORK AUTHORIZATION



annual salary



#### **NON-PERMANENT WORK AUTHORIZATION**



annual salary



### median annual salary by industry

(N=341 GRADUATES REPORTING)

consulting

\$190,000

technology

\$153,000

energy

\$152,500

health care

\$135,000

retail

\$125,000

financial services

\$175,000

other

\$137,000

manufacturing

\$135,000

consumer packaged goods

\$125,650

THE DUKE MBA ADVANTAGE

"When I was applying to business schools. I was looking for programs that saw business as a means to create individual success. but also as an imperative engine to create positive societal impact. From my research on the curriculum to career planning through the CMC, Fugua became an obvious top choice.

- Class of 2021 graduate

FUQUA EMPLOYMENT REPORT 2023 COMPENSATION 19

#### median annual salary by function

(N=341 GRADUATES REPORTING)



Being able to relate to people from all different walks of life and to connect personal experiences suits Duke MBAs well in consulting settings where clients range from executives to the front line. The results speak for themselves: we have Fuqua graduates at every level within our firm.

- Brett Wilson Partner McKinsey & Company













consulting

finance

general management

operations/logistics

marketing/sales

other

\$188,000

\$175,000

\$145,000

\$135,000

\$133,000

\$130,000

# major employers by industry

#### WHO'S HIRING?

Both the caliber of employers recruiting our MBA graduates and the annual number of graduates they hire reflect the strong relationships cultivated and sustained by Fuqua's CMC, as well as the value our graduates offer to these employers.



FUQUA EMPLOYMENT REPORT 2023 MAJOR EMPLOYERS BY INDUSTRY 21

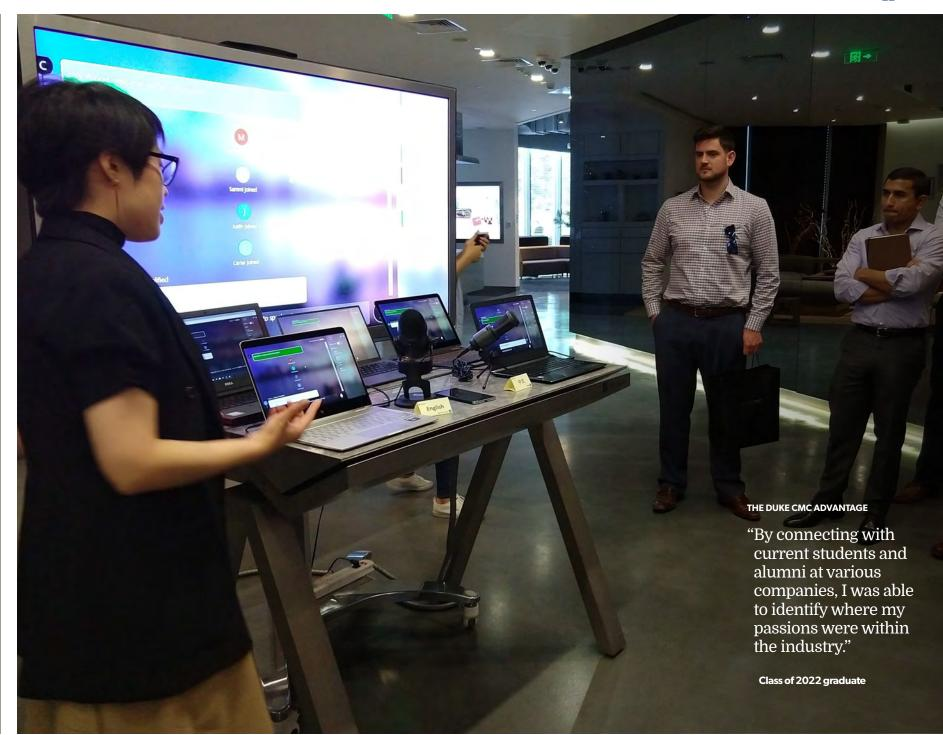
consulting	technology	financial services	health care	consumer packaged goods
32 McKinsey 30 Bain & Company 21 Deloitte Consulting 18 Accenture Strategy 13 EY-Parthenon 6 Wavestone (formerly Everest Group)	Amazon 12 Google 5 Adobe, Inc. 4 Dell, Inc. 4 Apple 3 Microsoft Corporation	10 JPMorgan Chase 9 Wells Fargo 5 Goldman Sachs 4 Morgan Stanley 3 Moelis & Company	Amgen 3 Pfizer 3	Conagra Brands 3
Oliver Wyman 4 Kearney 4 Alvarez & Marsal 3 L.E.K. Consulting LLC	Salesforce 3 IBM Corporation 3	Vanguard 3 Barclays 3	"Searching for a new job can be exhausting – especially when building a brand-new network. Fuqua's CMC made my job search easier by providing support, tangible resources, and connections that spurred new opportunities."  -Class of 2022 graduate	

Counts are based on employer's new hires, and do not include corporate-sponsored students.

# internships

# DAYTIME MBA CLASS OF 2023 STUDENTS

Internships play a vital role in the career search process, allowing first-year MBA students to apply the skills acquired through CMC resources, explore their desired industry or role, and potentially secure a job offer before starting their second year.



FUQUA EMPLOYMENT REPORT 2023 INTERNSHIPS 23

#### THE DUKE NETWORK ADVANTAGE

"It's hard to describe what exactly in this environment creates all these growth opportunities. If I had to name a few, it would be working with such a diverse group of people from different backgrounds, having the power to take on leadership opportunities, and being exposed to businesses, industries, and functions I wouldn't have otherwise."

- Class of 2023 graduate

#### THE DUKE NETWORK ADVANTAGE

"From asking classmates for help with assignments to reaching out to alumni for career advice, I never expected to be vulnerable with so many individuals. Fuqua's team-based environment has allowed me to lean into my community in ways I never imagined."

- Class of 2021 graduate

#### THE DUKE MBA ADVANTAGE

"Our partnership with Fuqua has enabled us to go deeper in identifying talented students to join BCG – these students consistently exhibit consequential leadership, a passion for tackling the toughest challenges, and the collaborative approach that "Team Fuqua" is known for."

- Alexandra Huskins Sheehan BCG Head of Fuqua and Darden Talent Acquisition

### top 5 sources of internships

SCHOOL-FACILITATED ACTIVITY

31%

#### career center activities

(job fairs/conferences, employer events, information meetings, school job boards)

SCHOOL-FACILITATED ACTIVITY

16%

#### job postings

(on school career system, or resumes provided by career center)

STUDENT-FACILITATED ACTIVITY

8%

#### personal contacts

(i.e. previous employers, family, friends outside of school, etc.)

270

internships accepted and sourced through a school-facilitated activity SCHOOL-FACILITATED ACTIVITY

21%

#### scheduled interviews

(on or off campus for intern employment)

STUDENT-FACILITATED ACTIVITY

6%

other schoolfacilitated source

STUDENT-FACILITATED ACTIVITY

10%

#### online job postings

(e.g. social media/LinkedIn, Indeed, company websites)

72

internships accepted and sourced through a student-facilitated activity



(N=342 INTERNSHIPS)

Activity sources that led to internship acceptance

**FUQUA EMPLOYMENT REPORT 2023 INTERNSHIPS 24** 

# internship by industry



### top 5 industries

(N=343 INTERNSHIPS REPORTED)

consulting 37%

financial services

23%

technology 13%

consumer packaged goods

health care 6%

#### THE DUKE CMC ADVANTAGE

"I was looking for a program that emphasized collaboration, teamwork, and diversity; Fuqua embodied all three aspects through the culture and structure of classes."

-Class of 2021 graduate

### employment by industry

(N=343 INTERNSHIPS REPORTED)

 $\frac{\text{consulting}}{37\%}$ 

 $\substack{\text{financial services}\\ \mathbf{23}^{\%}}$ 

technology 13%

consumer packaged goods **7**%

health care

energy 4%

nonprofit 2%

retail 2%

### employment by function

(N=343)

consulting 40%

 $\substack{\text{finance/accounting}\\ 25\%}$ 

general management 14%

 $\frac{\text{marketing/sales}}{13}\%$ 

other 5%

operations/logistics  $2^{\%}$ 

### internship compensation

(N= 334 REPORTING COMPENSATION)

median internship compensation

\$12,000

PERMANENT WORK AUTHORIZATION

mean internship compensation

\$11,589

NON- PERMANENT WORK AUTHORIZATION

mean internship compensation

\$11,516

# median compensation by industry

(N= 334 REPORTING COMPENSATION)

consulting

\$15,667

financial services

\$14,542

\$11,667

\$9,393

health care

\$9,013

consumer packaged goods

\$8,500

other \$8,911

retail \$8,667

nonprofit \$6,067

real estate **\$5,000** 



# here's how to connect

HOURS: MONDAY TO FRIDAY, 8 AM - 5 PM EASTERN TIME

**EMAIL: CMC-INFO@DUKE.EDU** 

DUKE UNIVERSITY'S FUQUA SCHOOL OF BUSINESS
100 FUQUA DRIVE
BOX 90120
DURHAM, NC 27708-0120